
WordPress to Go: Build Your Own Website on Your Own Domain from Scratch

Are you ready to take your online presence to the next level? With WordPress to Go, you can build a professional website on your own domain in just a few hours. This comprehensive guide will walk you through every step of the process, from choosing a domain name and hosting provider to designing your website and adding content.



WordPress To Go - How To Build A WordPress Website
On Your Own Domain, From Scratch, Even If You Are A
Complete Beginner by Sarah McHarry

4.3 out of 5

Language : English

File size : 4131 KB

Text-to-Speech : Enabled

Screen Reader : Supported

Enhanced typesetting : Enabled

X-Ray : Enabled

Word Wise : Enabled

Print length

Lending



: 153 pages

: Enabled

Choosing a Domain Name and Hosting Provider

The first step in building a website is choosing a domain name. This is the address of your website on the internet, so it's important to choose one that is easy to remember and relevant to your business or brand.

Once you've chosen a domain name, you need to find a hosting provider. A hosting provider is a company that stores your website's files and makes them accessible to visitors. There are many different hosting providers out there, so it's important to compare their prices, features, and customer service before making a decision.

Installing WordPress

Once you've chosen a domain name and hosting provider, you can install WordPress. WordPress is a free, open-source content management system that makes it easy to create and manage your website.

To install WordPress, you can either use your hosting provider's one-click installer or manually install it yourself. If you're not comfortable with manually installing WordPress, you can always hire a web developer to do it for you.

Designing Your Website

Once WordPress is installed, you can start designing your website. WordPress comes with a variety of built-in themes that you can use to give your website a professional look and feel.

If you don't like any of the built-in themes, you can always Free Download a premium theme from a third-party provider. There are thousands of premium themes available, so you're sure to find one that fits your needs.

Adding Content

Once you've designed your website, you can start adding content.

WordPress makes it easy to add pages, posts, and other content to your website.

To add a new page, simply click on the "Pages" tab in the WordPress dashboard and then click on the "Add New" button. To add a new post, click on the "Posts" tab and then click on the "Add New" button.

You can use the WordPress editor to add text, images, and other content to your pages and posts. The WordPress editor is a simple and intuitive tool that makes it easy to create beautiful and engaging content.

Promoting Your Website


Once you've added content to your website, you need to start promoting it so that people can find it. There are a number of ways to promote your website, including:

- Search engine optimization (SEO): SEO is the practice of optimizing your website so that it ranks higher in search engine results pages (SERPs). There are a number of things you can do to improve your website's SEO, including keyword research, content optimization, and link building.
- Social media marketing: Social media is a great way to connect with potential customers and promote your website. You can create social media profiles for your business and share content that is relevant to your target audience.
- Email marketing: Email marketing is a great way to stay in touch with your customers and promote your products or services. You can create an email list and send out regular newsletters or promotional emails.

Building a website on your own domain is a great way to take your online presence to the next level. With WordPress to Go, you can build a

professional website in just a few hours. This comprehensive guide will walk you through every step of the process, from choosing a domain name and hosting provider to designing your website and adding content.

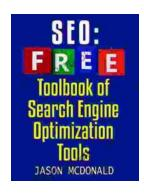
So what are you waiting for? Get started building your own website today!



WordPress To Go - How To Build A WordPress Website On Your Own Domain, From Scratch, Even If You Are A Complete Beginner by Sarah McHarry


★ ★ ★ ★ ★ 4.3 out of 5 Language : English : 4131 KB File size Text-to-Speech : Enabled Screen Reader : Supported Enhanced typesetting: Enabled : Enabled X-Ray Word Wise : Enabled Print length : 153 pages Lending : Enabled





Unlock the Power of SEO: The Ultimate Almanac of Free Tools, Apps, Plugins, Tutorials, Videos, and Conferences

In today's highly competitive digital landscape, search engine optimization (SEO) has become an indispensable strategy for businesses and individuals...



The Ultimate Guide to Frying: An Updated Cookbook of Tasty Fried Dish Ideas

Are you ready to embark on a culinary adventure that will tantalize your taste buds and leave you craving more? Our updated cookbook, An...