
Fairy Gardening: Creating Your Own Magical Miniature Garden





Fairy Gardening: Creating Your Own Magical Miniature

Garden by Julie Bawden-Davis

🛨 🚖 🚖 🚖 4.5 c	out of 5
Language	: English
File size	: 6736 KB
Text-to-Speech	: Enabled
Screen Reader	: Supported
Enhanced typesetting	: Enabled
Print length	: 168 pages
Lending	: Enabled



Welcome to the enchanting world of fairy gardening, where you can create your own miniature paradise filled with whimsical plants, charming accessories, and a touch of magic. Whether you're a seasoned gardener or a creative beginner, this guide will provide you with everything you need to know to craft a breathtaking fairy garden that will bring joy to your life and inspire your imagination.

Choosing the Right Plants

When choosing plants for your fairy garden, look for varieties that are small in size and have delicate foliage. Some popular choices include:

- Cacti and succulents: These low-maintenance plants are perfect for miniature gardens, as they thrive in neglect and come in a variety of shapes and sizes.
- Ferns: The delicate fronds of ferns add a touch of elegance to any fairy garden, and they also help to create a sense of humidity.
- Mosses: Mosses are a great way to add a touch of whimsy and texture to your garden. They can be used to create paths, cover rocks, or even make miniature trees.
- **Miniature flowers:** Tiny flowers, such as pansies, violets, and forgetme-nots, add a splash of color and attract pollinators to your garden.

Creating a Focal Point

Every fairy garden needs a focal point, whether it's a miniature house, a tiny fountain, or a small statue. This is the piece that will draw the eye and

give your garden character. When choosing a focal point, consider the size and style of your garden, as well as your personal preferences.

Adding Accessories

Accessories are what make your fairy garden truly magical. From fairy lights to miniature furniture, there are endless possibilities to choose from. Here are a few ideas to get you started:

- Fairy houses: These tiny houses can be found in a variety of styles, from rustic cottages to whimsical castles. They provide a place for fairies to rest and play.
- Fairy figurines: Adding a few fairy figurines to your garden will bring it to life. You can find fairies in a variety of poses, from dancing and playing to reading and sleeping.
- Fairy lights: Fairy lights add a touch of magic to your garden at night. They can be strung around trees, draped over houses, or used to create pathways.
- Miniature furniture: Miniature furniture can be used to create a sense of scale in your garden. Add a tiny table and chairs, a bench, or even a swing to your fairy garden.

Maintaining Your Fairy Garden

Once you have created your fairy garden, it's important to maintain it properly so that it can thrive. Here are a few tips:

 Water regularly: Fairy gardens need regular watering, especially during the hot summer months. Water your garden deeply, but avoid overwatering.

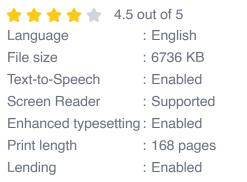
- Fertilize occasionally: Fertilizing your fairy garden once a month will help to keep your plants healthy and blooming. Use a balanced fertilizer that is specifically designed for container plants.
- Prune regularly: Prune your plants regularly to remove dead or dying leaves and stems. This will help to keep your garden looking its best.
- Protect from pests: Pests can be a problem for fairy gardens, especially aphids and spider mites. Inspect your plants regularly for pests and treat them accordingly.

Creating a fairy garden is a fun and rewarding experience that can bring joy to your life and inspire your imagination. With a little planning and care, you can create a miniature paradise that will be the envy of all your friends. So let your creativity flow and delve into the magical world of fairy gardening today.



Fairy Gardening: Creating Your Own Magical Miniature

Garden by Julie Bawden-Davis








Unlock the Power of SEO: The Ultimate Almanac of Free Tools, Apps, Plugins, Tutorials, Videos, and Conferences

In today's highly competitive digital landscape, search engine optimization (SEO) has become an indispensable strategy for businesses and individuals...



The Ultimate Guide to Frying: An Updated Cookbook of Tasty Fried Dish Ideas

Are you ready to embark on a culinary adventure that will tantalize your taste buds and leave you craving more? Our updated cookbook, An...